PARK VIEW Mense Lee · se13

PARK VIEW Menus- LEE · SE13



### INTRODUCTION

An exclusive collection of just nine, luxury four bedroom townhouses. "Each house benefits from oversized windows and doors throughout, flooding rooms with natural light."





Park View Mews is an exclusive collection of just nine three-storey, four bedroom townhouses located in a gated development next to the highly regarded Manor House Gardens, in Lee SE13.

Contemporary and modern in design, each house benefits from oversized windows and doors throughout, flooding rooms with natural light and creating beautifully bright and airy rooms.

The ground floor layouts have been designed with modern family living in mind, with a stunning open-plan kitchen/ dining/living space complete with sliding doors opening up onto the rear garden. Wood effect tiled flooring, with the benefit of underfloor heating, is laid throughout the ground floor. Kitchens are German custom designed handleless units with a quartz worktop.


The second floor is home to bedrooms 2, 3 and 4, all of which are well-sized, with bedrooms 2 and 3 benefiting from built-in wardrobes. There is also a stunning family bathroom with custom built-in storage.

The stunning master bedroom suite occupies the entire top floor and comes complete with walk-in wardrobe, en-suite and large terrace with leafy views of Manor House Gardens.

There is also private covered car parking with one allocated space per house.









KEEP IT LOCAL

Perfectly tucked away beside the desirable Manor House Gardens.













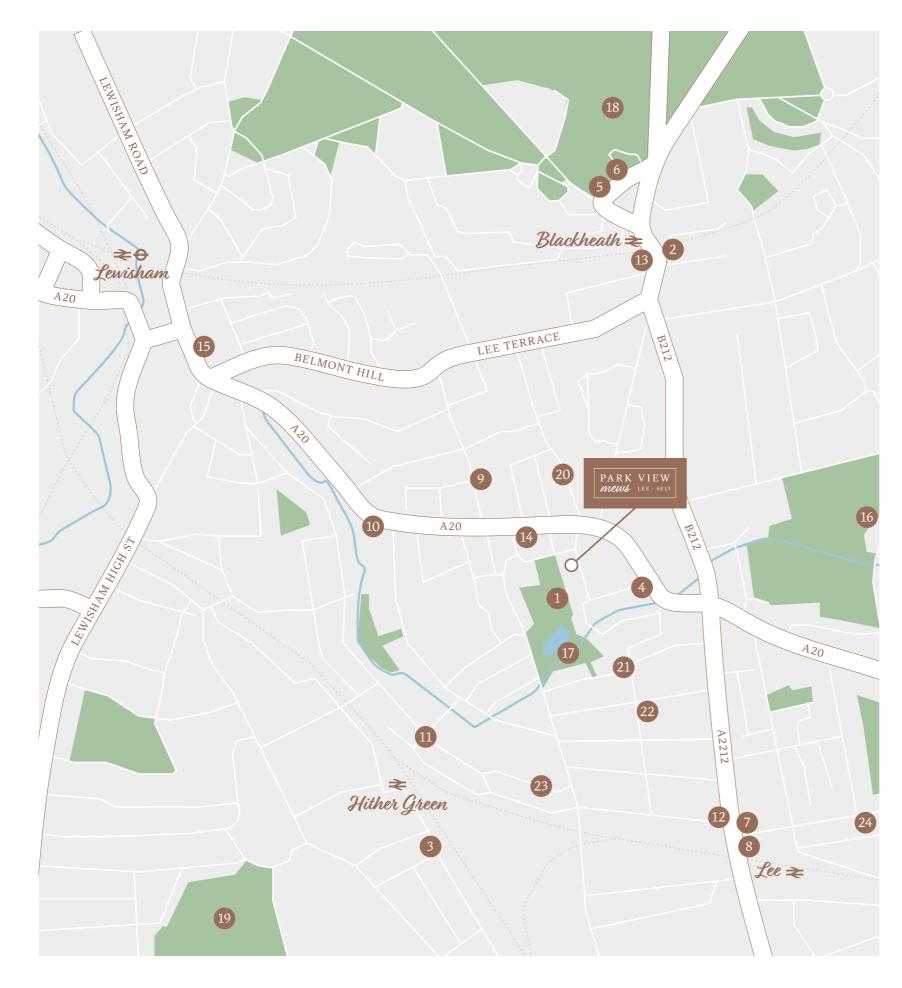
Sitting almost equidistant from Lee, Blackheath and Hither Green, you're spoilt for choice. Whether it's a coffee and cake at Arlo & Moe or Gail's Bakery, a spot of brunch overlooking the heath at Côte Brasserie or The Ivy Café, a pint in The Lord Northbrook or The Station Hotel, or an evening steak at Cabrera, you're fully catered for.

Take stroll up to the heath and onto Greenwich Park or simply head next door to Manor House Gardens where you'll find an ornamental pond, café, children's playground, community garden, dog-walking area and tennis courts/multi-purpose sports pitches.

"Sitting almost equidistant from Lee, Blackheath and Hither Green, you're spoilt for choice."



Perfectly tucked away beside the desirable Manor House Gardens and on the borders of the Lee Manor Conservation Area, Park View Mews offers a unique sense of tranquillity and privacy, whilst still remaining just a short walk from a range of local amenities.





#### AMENITIES

8. Cabrera

(0.8 miles)

Cafés	Pubs	
1. Pistachios in the Park <i>(0.1 mile)</i>	9. The Dacre Arms (0.3 miles)	
2. Gail's Bakery (0.6 miles)	10. Dirty South (0.4 miles)	
3. Arlo & Moe (0.7 miles)	11. The Station Hotel (0.5 miles)	
Restaurants	12. The Lord Northbrook (0.5 miles)	
4. Lovegift Vegan (0.3 miles)	13. The Railway (0.6 miles)	
5. Côte Brasserie (0.8 miles)	Health & Fitness	
6. The Ivy Café (0.8 miles)	14. Evolve Fitness Studio (0.1 miles)	
7. Luciano's (0.8 miles)	15. PureGym (0.8 miles)	

Park View Mews, Old Road, Lee, SE13 5SR

**Green Spaces** 

17. Manor House Gardens (0.1 mile) 18. The Heath (0.8 miles) 19. Mountsfield Park (1 mile)

#### Schools/Education

20. St Margaret's Lee (Outstanding) (0.2 miles) 21. Trinity Lewisham (Good) (0.3 miles) 22. Brindishe Lee (Outstanding) (0.4 miles) 23. Brindishe Manor (Outstanding) (0.5 miles) 24. Colfe's School (Private) (1.2 miles)


#### lealth & Fitness

4. Evolve Fitness Studio ).1 miles) 5. PureGym (0.8 miles) 16. David Lloyd (1.2 miles)



TAKE A TRIP

Easily connected to Central London and beyond.



### CONNECTIONS

## **From Hither Green Station** (11 minute walk)

Lewisham (5 minutes) London Bridge (15 minutes) Waterloo East (21 minutes) Charing Cross (27 minutes)

Cannon Street (27 minutes)

#### ₹

**From Blackheath Station** (14 minute walk)

London Bridge (19 minutes) Cannon Street (26 minutes)

Peckham Rye (15 minutes) Victoria (30 minutes)

#### €

**From Lewisham Station** (21 minute walk)


Greenwich (5 minutes) Canary Wharf (15 minutes) Bank (26 minutes)







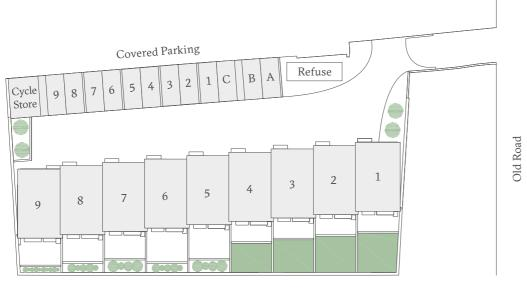




PLANS & SPEC

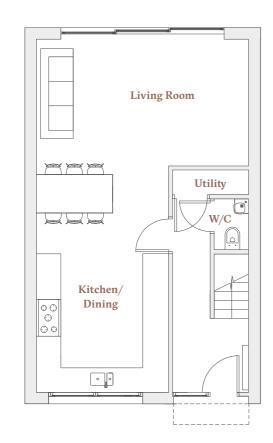
Finished to the highest of standards throughout.

#### SITE PLAN

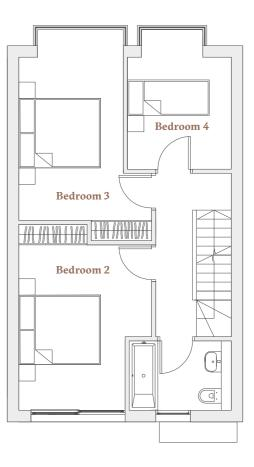


FLOOR PL	AN*		Gross Internal	1,313 sqft	122 sqm
Kitchen/Dining	3.3m x 5.6m	10ft 10 × 18ft 3	Bedroom 2	3.3m x 4.3m	10ft 10 × 14ft
Living Room	5.2m x 3m	17ft 2 × 10ft	Bedroom 3	2.7m x 4.7m	8ft 9 × 15ft 6
Master Bedroom	4.1m x 4.1m	13ft 5× 13ft 5	Bedroom 4	2.5m x 3.6m	8ft 1 × 11ft 11

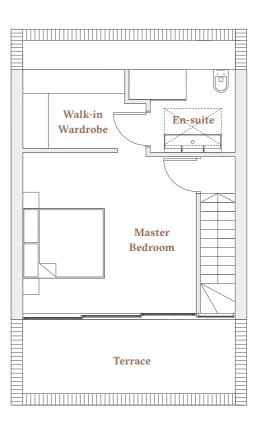
PLANS & SPEC / 22



#### **First Floor**



Second Floor


















#### **SPECIFICATION**

#### **Key Features**

- 10-year Build-zone guarantee
- Private gated development
- Landscaped rear gardens
- Private parking space per house
- Rooftop terrace to master bedroom
- Underfloor heating throughout
- Video entry system

#### Internal

- Luxury wood effect tiling to entrance hallway, kitchen and living area
- Contemporary white doors with black nickel ironmongery
- Juliet balcony to bedroom 2
- · Bespoke built-in wardrobes to master bedroom, bedroom 2 and bedroom 3
- Feature alcoves to lounge areas

#### Kitchens

- High quality, custom designed handleless kitchens by Leicht with soft close drawers and doors
- Quartz worktops with full height splashback behind hobs
- Bosch built-in oven & microwave
- Bosch 5 burner induction hob
- Bosch full height integrated fridge & freezer
- Bosch integrated dishwasher
- Caple wine cooler
- · Smeg freestanding washer/dryer in utility cupboard
- · Zip HydroTap in matt black

#### **Bathrooms & En-suites**

- Fully tiled with luxury tiles by Porcelanosa
- Villeroy & Boch wall-mounted WC and basin to family bathroom
- Large 'his and hers' double basin to en-suite
- Custom designed mirrored vanity unit with integral shaver point
- Ultra-modern brushed black taps and fittings by Vado
- · Large walk-in shower with glass screen to en-suite
- · Heated towel radiators in matt black

#### Electrical

- · Sky Q ready/FreeSat HD & Freeview HD ready
- · Cat6 cabling throughout with Sync Boxes in master bedroom and living area
- · Generous use of LED downlighters
- 5.1 in-ceiling surround sound cabling in living area
- $\cdot\;$  All main rooms wired with speaker cable for multi-room audio
- · Direct BT fibre connection to the home (for Gigabit internet)
- Black nickel light switches







Purelake have built an enviable reputation of high quality and innovation in the projects they undertake.

Based in Bromley, Purelake operates mainly in the South East London and North West Kent catchment area and primarily focuses on building residential developments.

Increasingly they are becoming involved in larger, mixed-use schemes with elements of commercial and student accommodation part of the build portfolio.

Regional Finalists in the LABC Excellence Awards 2019 and shortlisted as finalists in 2020, the award winning Purelake Group are a leading name for quality housebuilding in the South East.

Attention to detail and innovative design have enabled Purelake to develop homes that capture and enhance every aspect of modern living.

## THE PURELAKE GROUP

# Combining high specifications with unique design ideas.

#### SELLING AGENT:



020 8315 6996 acorngroup.co.uk/newhomes

#### DEVELOPED BY:

The sure lake group The Distinctive Developer

purelake.co.uk

These particulars are provided as a guide to what is being offered and are subject to contract and availability. Whilst showing the general specification and design of the property we reserve the right and liberty at our discretion to amend or vary. All measurements are approximate and taken at the maximum points and should not be relied upon. Layouts, sizes and specification are not final and may change. We advise that any prospective purchasers employ their own independent experts to verify the statements herein. Map for reference purposes only. Not to scale. All information and images provided are the property of Acorn and may not be used or replicated in part or full without prior permission from Acorn.